

Sponsor Guide



Scan to login to your Sponsor Dashboard

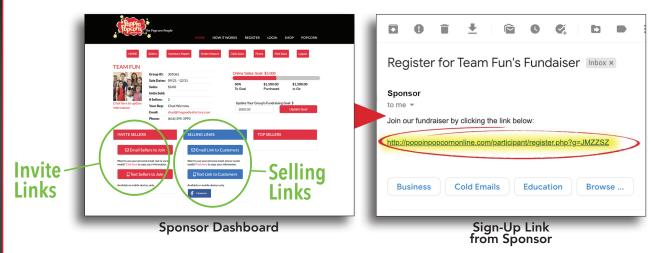
100% Online / Sell Anytime, Anywhere!

Login at: www.poppinpopcornonline.com/sponsor/

GETTING STARTED

- 1 Go to: www.poppinpopcornonline.com/sponsor/ or download/open the Poppin Popcorn App
- 2 Login to your Sponsor Dashboard with your Email and Password
- 3 Invite Sellers to join your fundraiser:

A: Text or email registration link to Sellers



B: Distribute Fundraising Materials (if applicable)



If you have any questions contact your sales representative

3 WAYS CUSTOMERS CAN ORDER



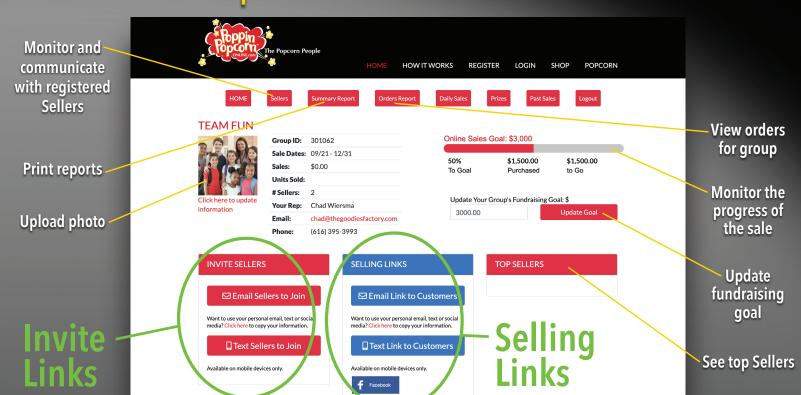




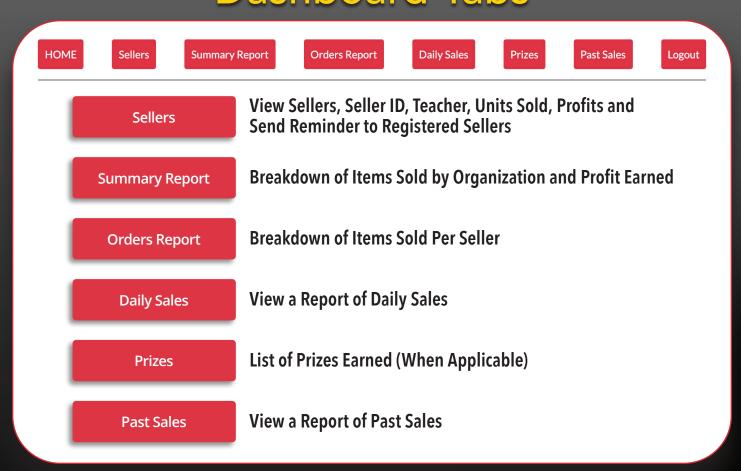
Computer QR Code

Text

What a Sponsor Dashboard looks like



Dashboard Tabs



SELLER OVERVIEW

- Sellers visit www.PoppinPopcornOnline.org or use the Poppin Popcorn App to create a Seller ID using the provided registration link or by following the instructions on the cover letter (when applicable)
- Sellers receive a confirmation email with their Seller ID and a link to their Seller Dashboard (save this email for future reference)



- Two ways to sell
 - 1. Sellers share their online store link with customers through their Seller Dashboard by Email, Text and Social Media (see below)
 - 2. Sellers present the "Online Fundraiser" brochure if applicable (customers follow "How To Order" directions on the inside cover)



What a Seller Dashboard looks like

